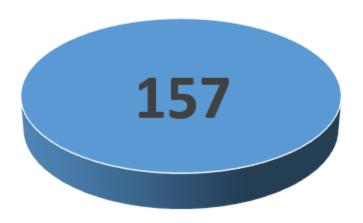
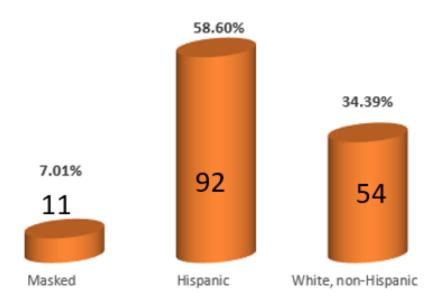
## Photography Program Students 2017-2018

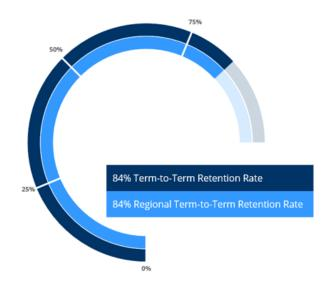


Definition: Students who declared MJC Photography programs during the 2017-2018 year. Colleague Student Demographic, 2017-18

## Photography Program: Student Ethnicity



Definition: Demographic breakdown of student Photography program majors, 2017-18
Data is "masked" when there are fewer than 10 individuals from a single population
Colleague Student Demographic, 2017-18

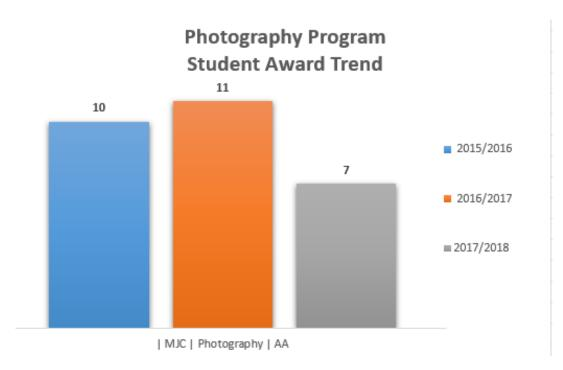


Definition: Among students, the proportion retained from fall census to spring census at college in the selected year.

Does not include graduates or transfer students

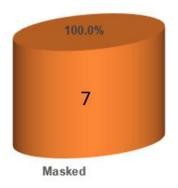
LaunchBoard Pipline: Milestones 2016-17

https://www.calpassplus.org/LaunchBoard/Community-College-Pipeline.aspx

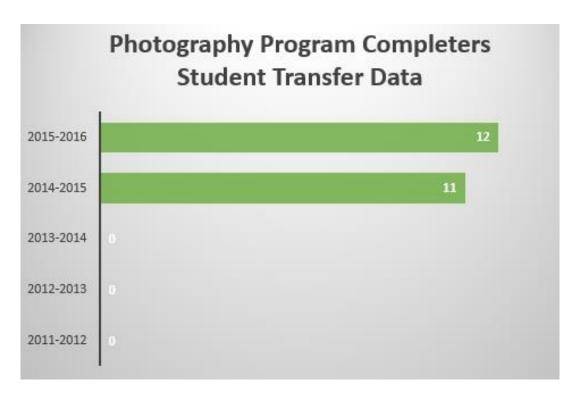


Definition: Three-year award trend data (degree or certificate)
Awards are duplicated, meaning there are students in this number who may have earned more than one award.
Colleague Graduation Report, 2015-2018

Photography Program Completers: Ethnicity



Definition: 2017-18 completion data, by ethnicity Colleague Graduation Report and Student Demographic, 2017-18



Definition: Students who took non-introductory courses or completed an Photography award who subsequently enrolled for the first time in a four-year institution the following year LaunchBoard Pipline: Success

https://www.calpassplus.org/LaunchBoard/Community-College-Pipeline.aspx

## Median Regional Annual Salary

The entry level and median annual salaries of people employed in occupations associated with the selected TOP code in the college's Doing What Matters region

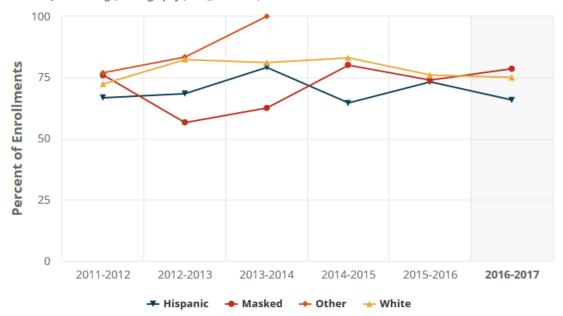


LaunchBoard Pipline: Earnings

https://www.calpassplus.org/LaunchBoard/Community-College-Pipeline.aspx

## Percentage of enrollments in for-credit courses where students earned a passing or satisfactory grade

Modesto Junior College, Photography (1011), All Credit, 2016-2017



Source: Chancellor's Office Management Information System

| Masked 79% 22 / 28 Other* Pacific Islander* Two or More Races* White                                     | Race/Ethnicity                 | •               |
|--|--------------------------------|-----------------|
| Asian*  Filipino/a*  Hispanic  Masked  79% 22 / 28  Other*  Pacific Islander*  Two or More Races*  White | African American*              | -               |
| Filipino/a*  Hispanic  Masked  79% 22 / 28  Other*  Pacific Islander*  Two or More Races*  White         | American Indian/Alaska Native* | -               |
| Hispanic 66% 98 / 149  Masked 79% 22 / 28  Other*  | Asian*                         | -               |
| Masked 79% 22 / 28 Other* Pacific Islander* Two or More Races* White                                     | Filipino/a*                    | -               |
| Other* Pacific Islander* Two or More Races* White  | Hispanic                       | 66%<br>98 / 149 |
| Pacific Islander*  Two or More Races*  White   | Masked                         | 79%<br>22 / 28  |
| Two or More Races*  White  75%   | Other*                         | -               |
| White 75%  | Pacific Islander*              | -               |
|  | Two or More Races*             | -               |
|  | White                          | 75%<br>81 / 108 |

<sup>\*</sup>There were fewer than ten students, so this metric has been suppressed.